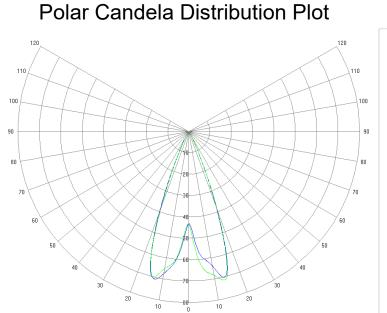
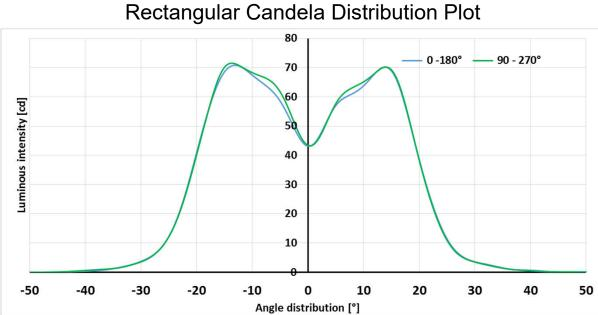



## A471 C40 – simulation results



## Projection wall 3x3 m at 1m





LED used for simulation	Cree XP-G
Luminous flux of LED [lm]	36
Efficiency [%]*	88
FWHM C0 [°]	40
FWHM C90 [°]	40

 $^{\ast}$  The ratio between luminous flux on the projection wall (3x3 m at 1 m) and luminous flux of LED