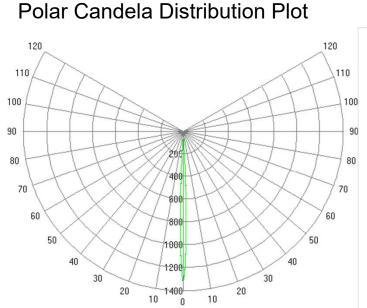
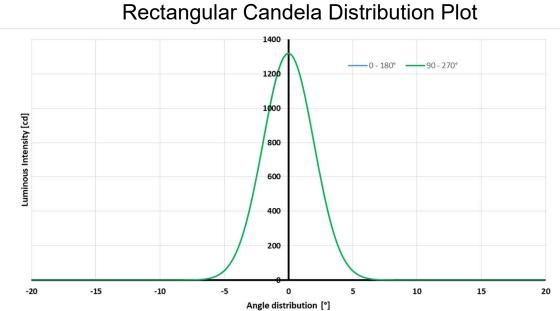



## A116 7727 – simulation results





## Projection wall 3x3 m at 1m



LED used for simulation	Cree XP-G
Luminous flux of LED [lm]	36
FWHM C0 [°]	5
FWHM C90 [°]	5

 $^{\ast}$  The ratio between luminous flux on the projection wall (3x3 m at 1 m) and luminous flux of LED